

PRIDE IN ALL WE BUILD



YOU CAN ALWAYS RECOGNISE A PIPER BOAT. DESIGNED EXPERTLY. MADE EXCEPTIONALLY.



www.piperboats.com

BOATS WE BUILT AND LAUNCHED A GENERATION AGO ARE STILL DELIGHTING THEIR OWNERS.

We are a family business. We always have been - since we began following our own dream and building beautiful boats and barges in 1969.

And although we've grown and grown – expanding our production operation and the range of boats our clients can commission – we've never forgotten the values we set out on day one: a commitment to quality in every single thing we do; a promise that every time you speak to us, you'll be welcomed with a friendly smile; and a dedication to helping everyone who's day-dreamed 'I'd love my own boat' realise their ambition.

We are part of a larger family too; with all our boat owners past and present having a deep connection...a love of the open water and the boats that help them explore it.

Over the years, we have built and launched around 900 vessels. And annually we invite as many of their owners as we can to join us at a special weekend event at Henley.

It's a celebration of Piper Boats, a chance to swap stories and tall tales and appreciate the individual bespoke details which make each other's craft special.

It's a real family gathering











FROM THE SKILFUL WORKING OF LLOYDS GRADE A SHIP BUILDING STEEL TO THE LAST SLEEK COAT OF VARNISH, WE DEVOTE AROUND 4000 MAN-HOURS TO EACH INDIVIDUAL BOAT.

We take immense pride in a job well done.

And because you're expecting the best, we only use the best.

The best raw materials. The best techniques – whether innovative or time-proven. And the best people.

We've surrounded ourselves with real craftspeople; those who combine incredible skill with real care and attention to the finest detail.





DUTCH STYLE BARGES

Cruise effortlessly along canals, rivers, étangs, lakes, estuaries or even a sea crossing. A Piper Dutch style barge offers home comforts wherever your travels take you.

These vessels are inspired by a classic design which has already stood the test of time. And now, our unique take on it opens up the waterways of Europe – offering you the chance to give free rein to your independent spirit... ...and live life in more than a little luxury.



49M/L CLASS

MAKING EVERY JOURNEY A JOY. FROM PLACE TO PLACE AT YOUR OWN PACE.

49M CLASS

Overall length: 49ft / 14.9m Overall beam: 13ft 9in / 4.2m Air draught: 2.85m Dry weight: 25.5 tonne

49L CLASS

Overall length: 49ft / 14.9m Overall beam: 13ft 9in / 4.2m Air draught: 2.85m Dry weight: 27 tonne









49M CLASS SPECIFICATION

NE CABIN

HUL

13mm Lloyds grade A shotblasted & primed base plate 8mm Lloyds grade A shotblasted & primed hull sides 5mm Lloyds grade A shotblasted & primed superstructure 1200L min diesel tank 1500L min water tank 1000L min waste tank with overboard discharge facility

CABINS

2 - 4* berth
*Optional second cabin
2 additional occasional berth with wheelhouse seating converted
King size bed to master cabin with storage underneath
1 head
1 day head

ENGINE/SERVICES

105HP engine Hydraulic steering Bow thruster Stern thruster available 1500RPM soundproof enclosed generator Marine aircon to master cabin Reflex natural draft boiler fitted in saloon* *one cabin version only Basic navigation equipment

WHEELHOUSE

Fixed wheelhouse with hardwood doors Thermal break windows Optional fold down hardwood wheelhouse Dining area

INTERIOR

Oak fit out with off white to upper linings & ceiling Hardwood dog box & mast with stainless steel tabernacle

EXTERNAL

Stainless steel bollards & hand rails Full marine paint system



TWO CABIN - OPTIONAL (Upgrading to a two cabin layout is at no additional cost)



49L CLASS SPECIFICATION

HULL

13mm Lloyds grade A shotblasted & primed base plate 8mm Lloyds grade A shotblasted & primed hull sides 5mm Lloyds grade A shotblasted & primed superstructure 1200L min diesel tank

1500L min water tank

1000L min waste tank with overboard discharge facility

CABINS

4 berth

2 additional occasional berth with wheelhouse

seating converted

King size bed to master cabin with storage underneath King size bed to guest cabin with storage underneath

ENGINE/SERVICES

105HP engine Hydraulic steering

Row thruster

Stern thruster available

1500RPM soundproof enclosed generator

Marine aircon to cabins

Basic navigation equipment

WHEELHOUSE

Fixed wheelhouse with hardwood doors Thermal break windows Dining area

INTERIOR

Oak fit out with off white to upper linings & ceiling Hardwood dog box & mast with stainless steel tabernacle

EXTERNAL Stainless steel bollards & hand rails Full marine paint system





55N CLASS

EVERY MILLIMETRE MADE TO OFFER INTELLIGENT LIVING OR STORAGE SPACE. EVERY INCH THE PERFECT HOME ON WATER.

Overall length: 55ft / 16.75m Overall beam: 12ft 6in / 3.8m Air draught: 2.85m Wheelhouse down: 2m Dry weight: 28 tonne









55N CLASS SPECIFICATION

HULL

13mm Lloyds grade A shotblasted & primed base plate 8mm Lloyds grade A shotblasted & primed hull sides 5mm Lloyds grade A shotblasted & primed superstructure 1200L min diesel tank 1500L min water tank 1000L min waste tank with overboard discharge facility

CABINS

2 berth

2 occasional berth with wheelhouse seating converted King size bed to master cabin with storage underneath 1 head

ENGINE/SERVICES

90HP engine Hydraulic steering Bow thruster 1500RPM soundproof enclosed generator

WHEELHOUSE

Collapsible hardwood wheelhouse with double glazed windows Dining area


INTERIOR

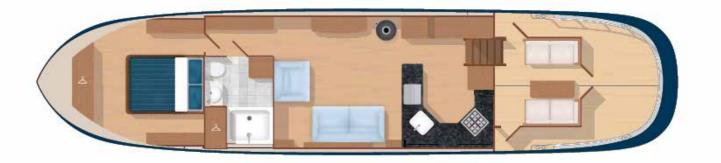
Oak fit out with off white to upper linings & ceiling Hardwood dog box & mast with stainless steel tabernacle

EXTERNAL

Full marine paint system









57N CLASS

ALL THE COMFORTS OF HOME. NO MATTER HOW EVER FAR YOU TRAVEL.

Overall length: 57ft / 17.5m Overall beam: 12ft 6in / 3.8m Air draught: 2.85m Wheelhouse down: 2m Dry weight: 29 tonne







Galatea

AND

57N CLASS SPECIFICATION

HULL

13mm Lloyds grade A shotblasted & primed base plate 8mm Lloyds grade A shotblasted & primed hull sides 5mm Lloyds grade A shotblasted & primed superstructure 1200L min diesel tank 1500L min water tank 1000L min waste tank with overboard discharge facility

CABINS

4 berth 2 occasional berth with wheelhouse seating converted King size bed to master cabin with storage underneath Double guest 2 heads

ENGINE/SERVICES

90HP engine Hydraulic steering Bow thruster 1500RPM soundproof enclosed generator

WHEELHOUSE

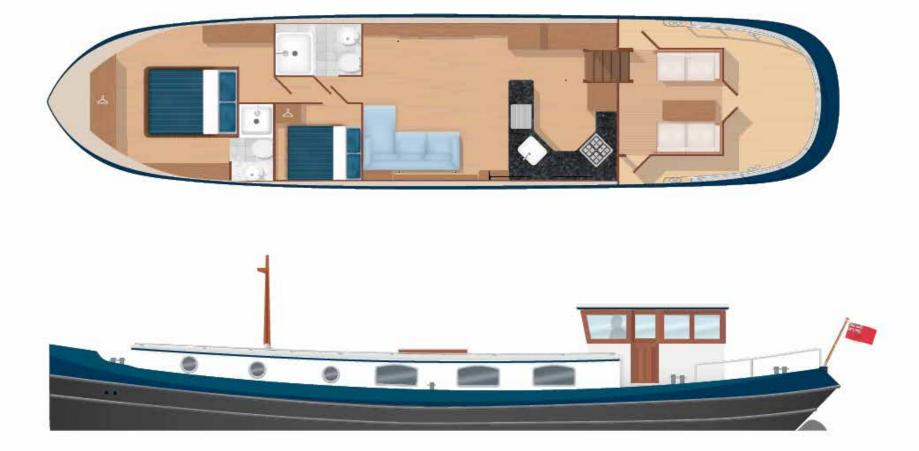
Collapsible hardwood wheelhouse with double glazed windows Dining area

INTERIOR

Oak fit out with off white to upper linings & ceiling Hardwood dog box & mast with stainless steel tabernacle

EXTERNAL Full marine paint system





60M CLASS

THE FREEDOM TO NAVIGATE AT YOUR OWN PACE. MADE TO LIVE ON THE WATER.

Overall length: 60ft / 18.3m Overall beam: 13ft 9in / 4.2m Air draught: 2.85m Dry weight: 31 tonne









60M CLASS SPECIFICATION

HULL

13mm Lloyds grade A shotblasted & primed base plate 8mm Lloyds grade A shotblasted & primed hull sides 5mm Lloyds grade A shotblasted & primed superstructure 1200L min diesel tank 1500L min water tank 1000L min waste tank with overboard discharge facility

CABINS

4 berth 2 occasional berth with wheelhouse seating converted King size bed to master cabin with storage underneath Double guest

ENGINE/SERVICES

110HP engine Hydraulic steering Bow thruster 1500RPM soundproof enclosed generator Webasto aircon to master cabin Reflex natural draft boiler fitted in saloon Basic navigation equipment


WHEELHOUSE

Fixed wheelhouse with hardwood doors Thermal break windows Optional fold down hardwood wheelhouse Dining area

INTERIOR

Oak fit out with off white to upper linings & ceiling Hardwood dog box & mast with stainless steel tabernacle

EXTERNAL Stainless steel bollards & hand rails Full marine paint system





65M CLASS

EACH DUTCH STYLE BARGE IS AS UNIQUE AS THE IMAGINATION WHICH INSPIRED IT.

Overall length: 65ft / 19.9m Overall beam: 13ft 9in / 4.2m Air draught: 2.85m Wheelhouse down: 2m Dry weight: 33 tonne









65M CLASS SPECIFICATION

HUL

13mm Lloyds grade A shotblasted & primed base plate 8mm Lloyds grade A shotblasted & primed hull sides 5mm Lloyds grade A shotblasted & primed superstructure 1200L min diesel tank 1500L min water tank 1000L min waste tank with overboard discharge facility

CABINS

6 or 7 berth

2 occasional berth with wheelhouse seating converted King size bed to master cabin with storage underneath Double guest cabin with bunk beds with extending bottom bunk 2 heads

ENGINE/SERVICES

150HP engine Hydraulic steering Bow thruster 1500RPM soundproof enclosed generator Webasto aircon to master cabin Reflex natural draft boiler fitted in saloon Basic navigation equipment

WHEELHOUSE


Collapsible hardwood wheelhouse with double glazed windows Optional fixed steel wheelhouse with thermally broke windows Dining area

INTERIOR

Oak fit out with off white to upper linings & ceiling Hardwood dog box & mast with stainless steel tabernacle

EXTERNAL

Stainless steel bollards & hand rails Full marine paint system







BESPOKE DESIGN

Each boat is a 'one-off'. With its own character and qualities.



YOU ARE INVITED TO MEET THE TEAM WHO WILL BRING YOUR IDEAS TO LIFE.

Our bespoke service means that your boat will be as individual as the ideas that created it.

No two Piper boats are exactly alike; even if the only difference is down to the aesthetics of the final colours chosen and the name you christen it with.

We consciously make the creative process as collaborative as you want it to be. Share your thoughts...get involved...



















IF YOU CAN THINK IT, WE CAN MAKE IT.

Nothing fazes us. There are no surprises anymore. We have happily fitted our boats with everything from underfloor heating to garages.

So whatever personal preferences, little luxuries or finishing touches you have in mind, please speak up.


We will do what it takes to deliver a real home from home on the water.

Piper Boats Limited

6 Prospect Way, Victoria Business Park, Biddulph, Stoke-on-Trent, ST8 7PL

01782 510 610 sales@piperboats.com

www.piperboats.com





Piper Boats Limited, 6 Prospect Way, Victoria Business Park, Biddulph, Stoke-on-Trent, ST8 7PL t: 01782 510 610 e: sales@piperboats.com www.piperboats.com